# E Μ P 0 W E R G R 0 W

#### WAPPINGERS CENTRAL SCHOOL DISTRICT

#### **2019-2020 TAX RATES**

#### PRESENTATION

Superintendent of Schools	José Carrión
Human Resources and Labor Relations	Dr. Dwight Bonk
Compliance and Information Systems	Mr. Daren Lolkema
Curriculum and Instruction	Dr. Michelle Cardwell
Finance and Business Development	Ms. Kristen Crandall
Special Education and Student Support Services	Mr. Richard Zipp
Facilities and Operations	Mr. Ronald Broas

Η

A

E

G

The mission of the Wappingers Central School District is to empower all of our students with the competencies and confidence to challenge themselves, to pursue their passions and to realize their potential while growing as responsible members of their community. WE BELIEVE...

- ... the collaboration needed for meaningful change is built on honesty, trust and respect.
- ...embracing diversity in all its forms enriches the human experience.

...health and quality of a community are dependent on the responsible contributions of all its members.

... that active and continuous learning is essential for individuals and communities to flourish.

... everyone can realize their potential and when they do, both they and the community thrive.



#### GAINING A BETTER UNDERSTANDING OF SCHOOL TAX RATES

- Assessments are the valuation of real property including exempt properties and whether such property is subject to valuation by each Town's assessor.
- Equalization Rates are the percentage of full values set by NYS at which the taxable real property for a municipality is assessed.

C H A

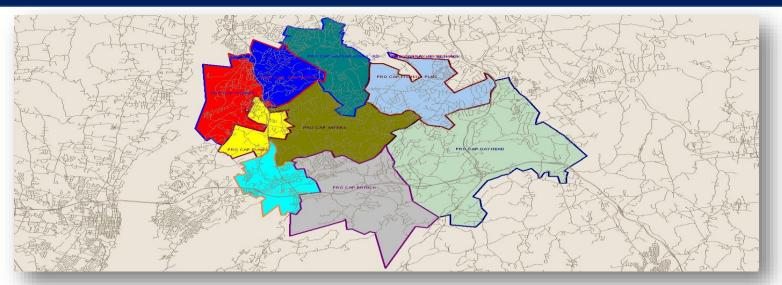
L L

E

G

E

 $\succ$  The *Tax Levy* is the amount received in property taxes.



We believe the collaboration needed for meaningful change is built on honesty, trust and respect.



### 2019-2020 SCHOOL TAX RATES

- ➤ The "tax cap" applies to the tax levy not to tax rates by town or a taxpayer's bill
- The legislation caps the tax levy limit at 2.0% for 2019-2020
  - Exclusions for 2019-2020 Capital Levy only
- ➢ WCSD met the requirements for STAR refunds through government efficiency plans

H

A

E

G

E

- WCSD participated in the County Executive's Shared Services Panel
- Superintendent/Municipality meetings convened quarterly
- School Budget & Tax documents available on website

We believe embracing diversity in all its forms enriches the human experience.

	2019-2020 BOARD ADOPTED BUDGET \$234,950,988 WITHIN THE TAX CAP				
P	TAX LEVY		BUDGET		C
● ₩	2018-2019 Approved Tax Levy	\$165,627,869	2018-2019 Approved Budget	\$231,312,631	A
E R	<b>2019-2020</b> Proposed Tax Levy	\$169,171,293	<b>2019-2020</b> Proposed Budget	\$234,950,988	
G	Levy to Levy in Dollar Amount	\$3,543,424	Budget to Budget in Dollar Amount	\$3,638,357	E N
R	Levy to Levy in Percentage Amount	2.14%	Budget to Budget in Percentage Amount	1.57%	G E

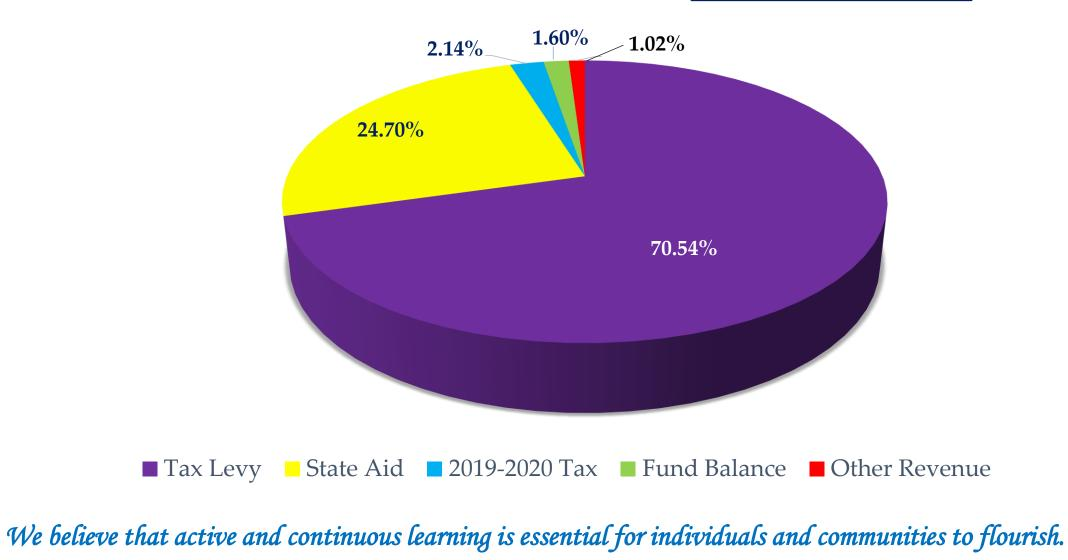
W

We believe the health and quality of a community are dependent on the responsible contributions of all its members.



#### **2019-2020 REVENUE SOURCES**

Board Adopted Budget \$234,950,988







#### HOW ARE SCHOOL TAXES CALCULATED?

### <u>Assessments</u>

Each town assessor determines the valuation of real property including exempt properties and whether such property is subject to valuation

Η

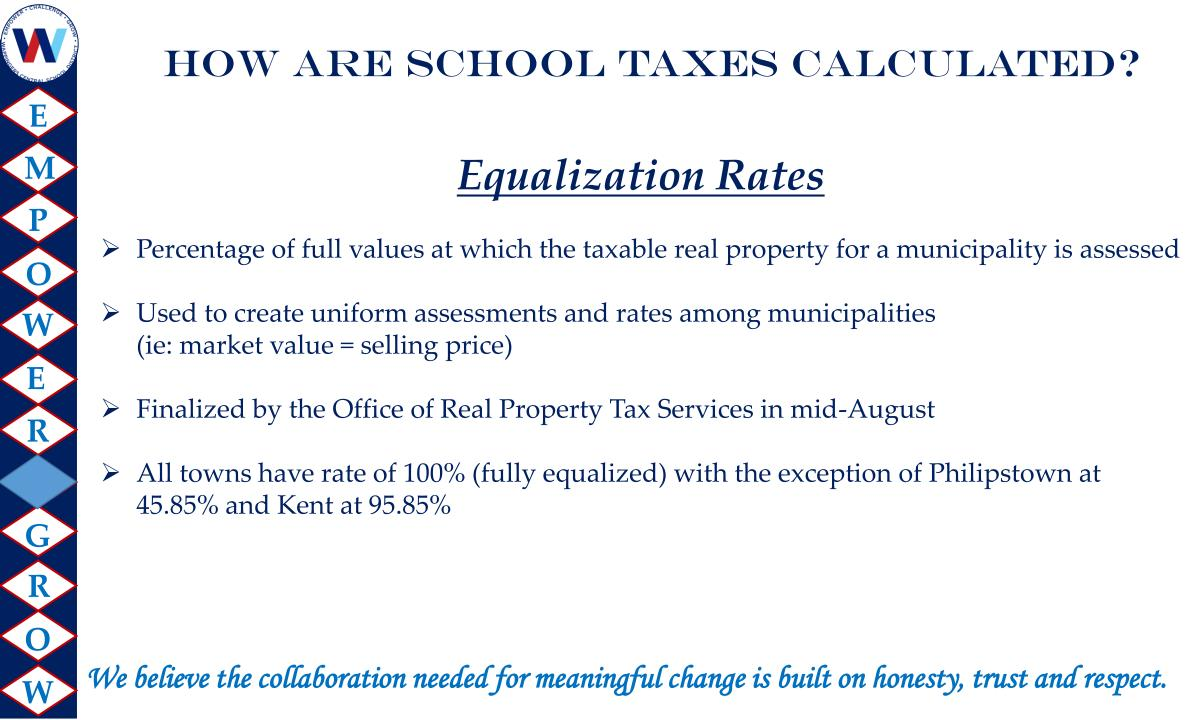
A

E

G

- Clergy and firefighter exemptions remain in existence in 2019-2020
- ➢ Tax grievance day is in May for each town
- Final assessments received from each town in mid-August and broken down by Homestead & Non-Homestead

We believe everyone can realize their potential and when they do, both they and the community thrive.







#### HOW ARE SCHOOL TAXES CALCULATED?

## Tax Levy

Total amount of money to be raised by the school district after all other sources of revenue are identified

H

A

L

E

Ν

G

E

- The portion of the budget funded by property taxes
- The tax cap legislation has changed the budget process with the tax levy at the forefront of the conversations and planning
- District decision to remain within the tax cap (simple majority) or to exceed the tax cap (super majority)

We believe embracing diversity in all its forms enriches the human experience.



#### 2018-2019 & 2019-2020 TAX LEVY

DUTCHESS COUNTY 2019-2020Avg Homestead tax rate per \$1,000 \$ 16.33 2019-2020 Avg Non-Homestead tax rate per \$1,000 \$ 22.20

2018-2019	2019-2020	
Approved Tax Levy	Approved Tax Levy	
\$165,627,869		
2018-2019 to 2019-2020	2018-2019 to 2019-2020	
\$ Increase	% Increase	
\$3,543,424	2.14%	

	Levy Amount
2016-2017	\$159,426,539
2017-2018	\$160,936,353
2018-2019	\$165,627,869
2019-2020	\$169,171,293

Levy to Levy increase is within the tax cap! C

H

À

L

Ĺ

E

Ν

G

E

We believe the health and quality of a community are dependent on the responsible contributions of all its members.

#### SCHOOL TAX RATES 2019-2020

Comparison of the taxable assessed values and tax rates over recent years reflect a minimal change for homestead taxpayers (Dutchess County & inclusive of clergy and firefighter exemption) and show stability and small growth.

H

Â

E

G

E

E

M

P

0

W

E

R

G

R O


W

Town	2017-2018 Total Taxable Assessed	2018-2019 Total Taxable Assessed	2019-2020 Total Taxable Assessed	2016-2017 to 2017-2018 % Difference	2017-2018 to 2018-2019 % Difference
East Fishkill	\$2,694,537,125	\$2,754,204,782	\$2,953,902,317	2.21%	7.25%
Fishkill	\$1,154,212,083	\$1,196,483,828	\$1,238,196,430	3.66%	3.49%
LaGrange	\$98,340,915	\$99,429,990	\$101,125,207	1.11%	1.70%
Poughkeepsie	\$818,104,600	\$836,040,533	\$916,372,552	2.19%	9.61%
Wappinger	\$1,789,185,207	\$1,895,748,349	\$1,967,645,556	5.96%	3.79%

We believe that active and continuous learning is essential for individuals and communities to flourish.

## WAPPINGERS CENTRAL SCHOOL DISTRICT Working Together for our Entire Learning Community

Brinckerhoff • Evans • Fishkill • Fishkill Plains • Gayhead • Kinry • Oak Grove • Myers • Sheafe • Vassar



Van Wyck • Wappingers • John Jay • Orchard View • Roy C. Ketcham



# In working together as an Entire Learning Community WCSD has...

> Fiscally responsible balanced budgets consistently prepared and approved by the local community

H

A

E

G

E

- Solid property values by the Towns & Villages
- Consistent NYS Equalization Rates
- Minimal increases in tax levys

Result in..... Stability in tax rates from year-to-year

and

the sustainability and enhancement of student programs and District infrastructure

We believe everyone can realize their potential and when they do, both they and the community thrive.



#### HISTORICAL DATA ON WCSD SCHOOL TAXES

Past School Tax Rate presentations can be viewed at:

2018-2019 Tax Rates

2017-2018 Tax Rates

2016-2017 Tax Rates

2015-2016 Tax Rates

